

Identity Demographics and Employment Characteristics

Truman State University



These visuals display results for respondent identity demographics (#47-#51) and academic characteristics (#13, #38-#46).

Disciplinary Area All Racial/Ethnic Identity All Employment Status All Sexual Orientation Administration Year 2021 Gender Identity All Adjunct Status General Education Course Academic Rank Course Division

Identity Demographics






Race/Ethnicity



U.S. citizen



Approximate age

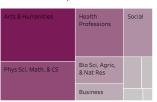


Sexual orientation



Employment Characteristics

Academic discipline



Employment status



Adjunct status



Administrative position



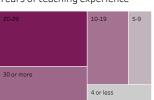
Academic rank



Tenure status



Years of teaching experience



Hold a terminal degree



Currently working towards a degree



Highest degree earned

